Sexual Violence Services

1/1/2020 - 12/31/2020

Persons Receiving Sexual Violence Advocacy Services

Results	Total
Total Adults Served	5,408
Total Child/Youth Served	1,670

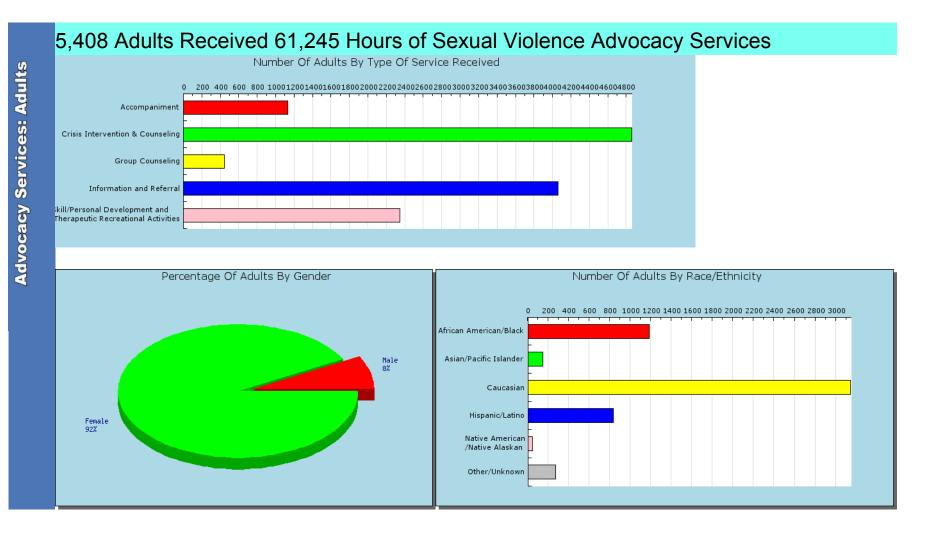
Hotline Contacts (callers may have described more than 1 issue)

Results	Total	
Number of Sexual Violence Presenting Calls	10,653	
% of Sexual Violence presenting hotline calls	31%	
where the sexual violence was perpetrated against children		
Number of Domestic Violence Presenting Calls	40,242	
Number of Other Service Calls (where no Sexual or Domestic Violence reported) 23,578		

Total Nu	mber of Hotline Calls	70,243

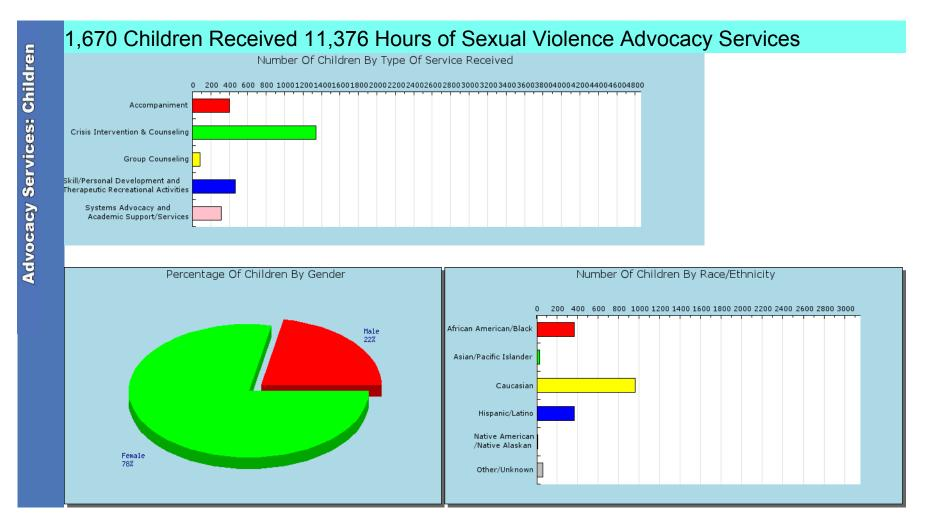
Sexual Violence Services

1/1/2020 - 12/31/2020



Sexual Violence Services

1/1/2020 - 12/31/2020



Sexual Violence Services

1/1/2020 - 12/31/2020

Safety and Risk Factors Reported By Victims

of people receiving advocacy services reported the perpetrator used a weapon, including a firearm 25% against the victim.

of people receiving advocacy services reported the victim missed time from work/school and/or a loss of income as a result of sexual violence.

of people receiving advocacy services who have been assaulted within the past 30 days who reported the presenting sexual violence experience to police.

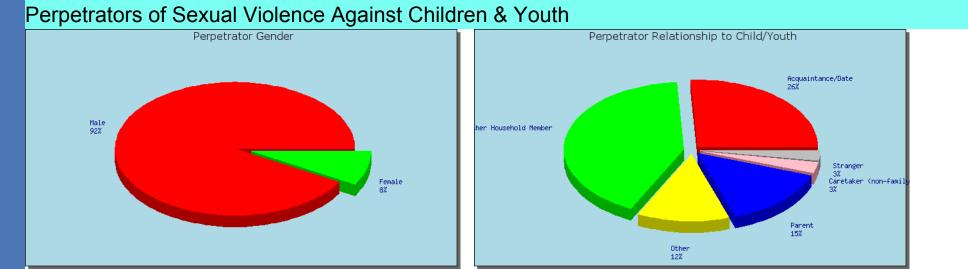
Impact of Services Provided

73% of hotline callers reported the services received were helpful.

of people who reported sexual violence had an impact on their emotional/mental well-being received 85% counseling/advocacy services.

Sexual Violence Services

1/1/2020 - 12/31/2020



Perpetrators of Sexual Violence Against Adults



